# Dog Run Survey <u>Highlights</u>

### By:

### Hamilton Park Neighborhood Association

## Respondents: 142

114 residents
28 non-residents

## Current Dog Owners: 119

94 residents

25 non-residents

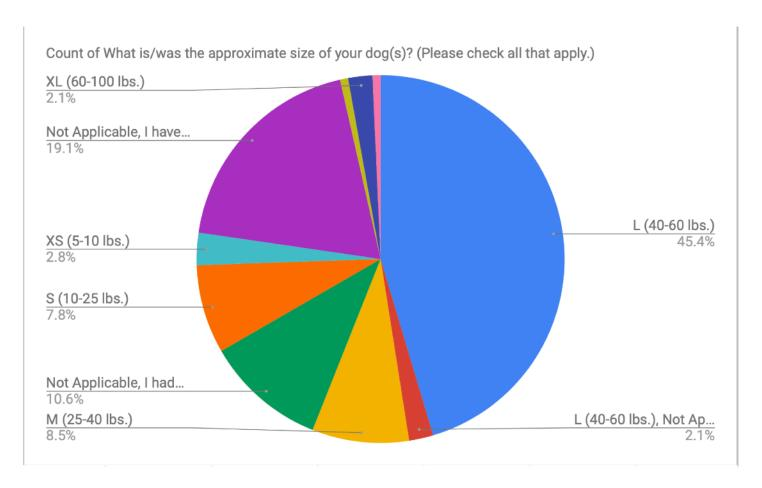
## Total Number of Dogs: 131

1 dog households: 107

2 dog households: 12

No respondents claimed more than 2 dogs in their household.

## Dog Size



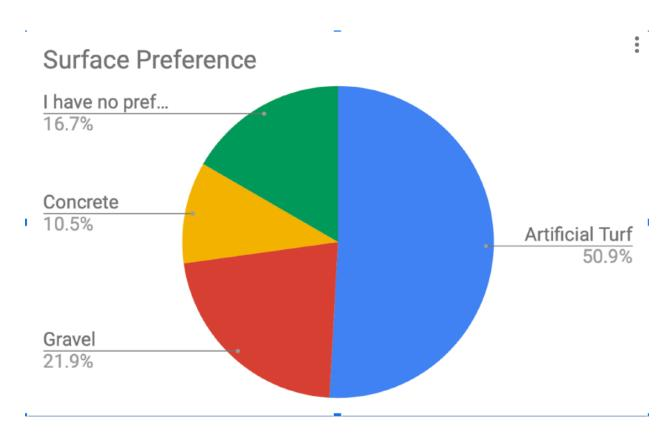
5-10 pounds: 4 dogs (2.8%)

10-15 pounds: 11 dogs (7.7%)

40-60 pounds: 81 dogs (57%)

#### SURFACE PREFERENCE

#### All dog sizes



Artificial Turf: 58 respondents

Gravel: 25 respondents

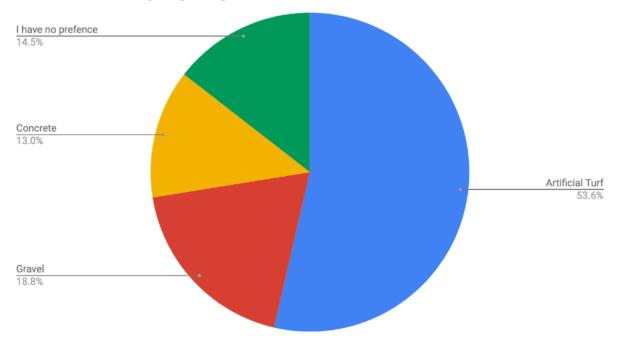
Concrete: 12 respondents

No preference: 19 respondents

## SURFACE PREFERENCE

#### Large dog owners





Artificial Turf: 37 respondents

Gravel: 13 respondents

Concrete: 9 respondents

No preference: 10 respondents

# Additional Improvements (besides fix drainage)

Additional Seating

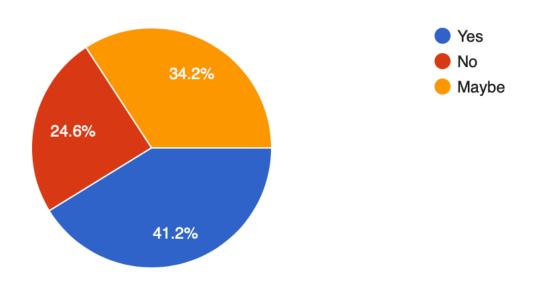
Lighting in Small Dog Run

Water feature/pool

Activity/climbing opportunities

Doggie water fountains

# Willing Volunteers Residents Only



47 Residents are willing to Volunteer39 Residents may be willing to Volunteer